

IUPUI Faculty Council – September 5, 2017

Fall 2017 Enrollment Highlights

INDIANA UNIVERSITY-PURDUE UNIVERSITY INDIANAPOLIS

TOPOF THE CLASS 🔁 🗢

The 2017-18 freshman class at IUPUI is the biggest, brightest and most diverse in the school's 49-year history.

3.5 Average GPA	1121 Score	62% 💼
28% 28% are minority students	5520 See	92% are Indiana residents

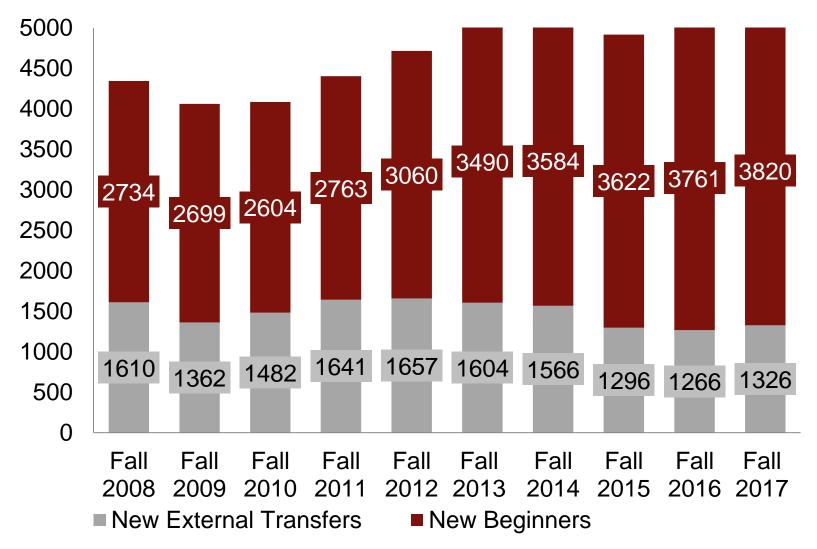






New Beginners and External Transfers

IUPUI Indianapolis Includes Part-Time and Full-Time



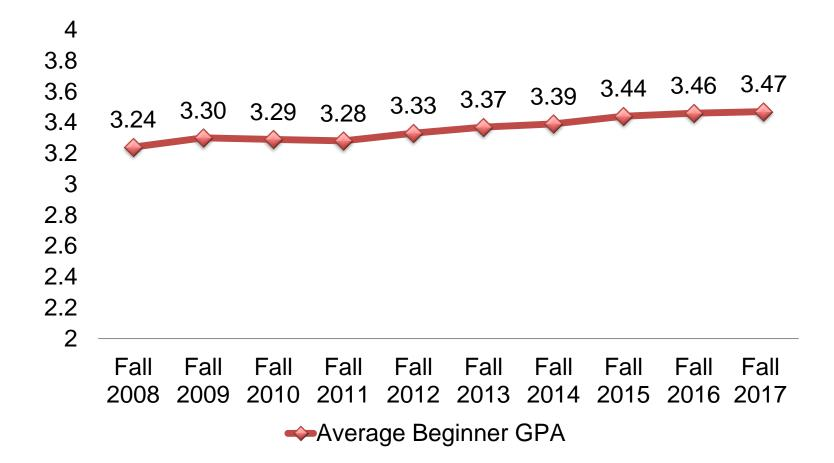


Class of 2021 (New Beginners)

- Largest incoming class in history
- Most ethnically/racially diverse class
- Better prepared academically
- Expected to be engaged in and outside of the classroom
- Many are first-generation college students
- Committed to their majors and academic goals
- Attempting more credit hours
- Concerned about ability to finance college education
- Committed to earning degree at IUPUI
- Majority plan to engage in High-Impact Practices (service learning/community service, undergraduate research, and internships)



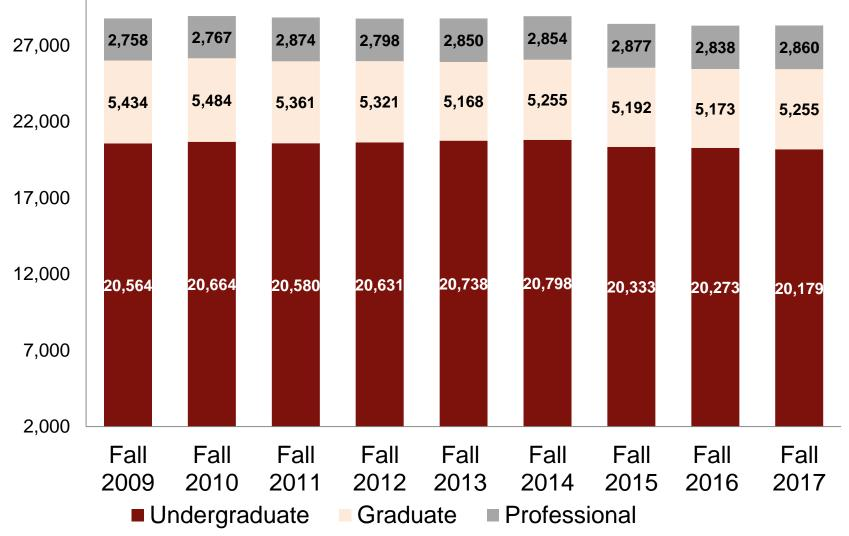
Average High School GPA





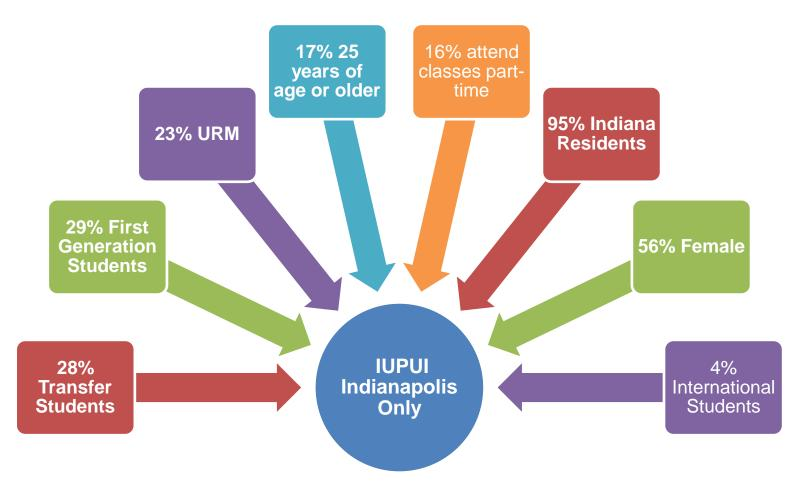
Student Enrollment

IUPUI Indianapolis Includes Part-Time and Full-Time, 2017 Total = 28,294 Total Enrollment IUPUI IN and CO = 29,791





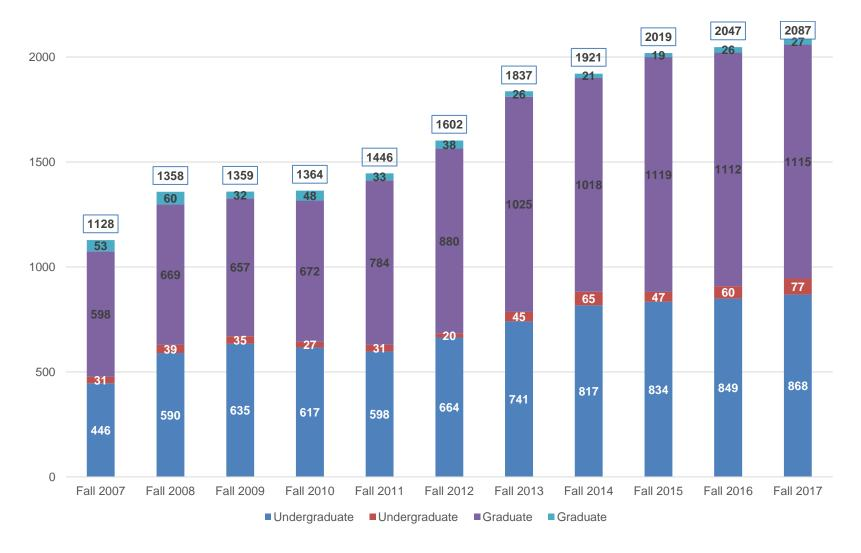
Undergraduates 2017



URM- Underrepresented minority includes African American, Native American, Latino/a, Pacific Islander, and Two or More Races.



Total IUPUI International Enrollment by Level



International student definition = all students meeting IPEDs nonresident alien definition, i.e. do not hold a permanent US immigration status/includes DACA

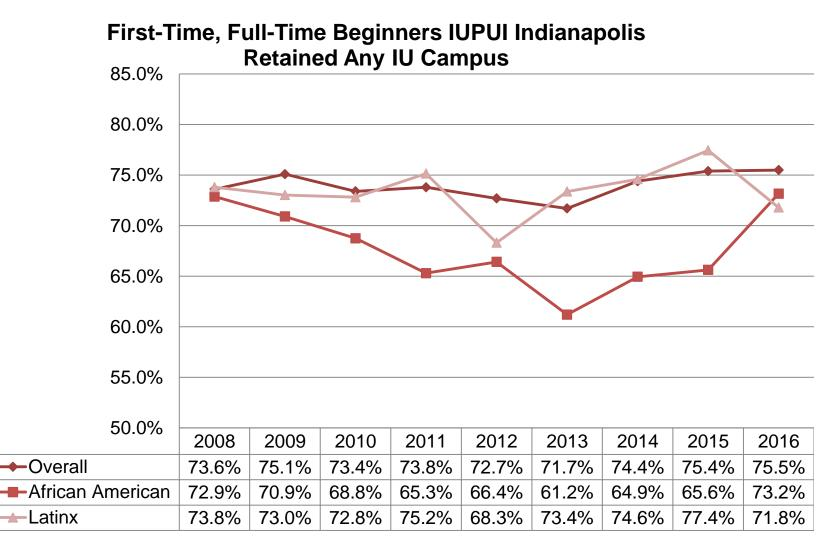


Fall 2017 International Enrollment Highlights

- Another record year of international enrollment:
 - \circ Indianapolis and Columbus total = 2,087 (up 2%)
 - ➢ 945 undergraduates (up 4%, +36)
 - ➤ 1,142 graduate/professional (up 0.4%, +4)
 - Top countries: India=639 (31%), Saudi=385 (18%), China=322 (15%)
 - \circ Indianapolis only = 2,047 (up 1.8%)
 - \circ New degree-seeking undergrads = 219 (exceeds prior record of 197 in 2015)
- 7.2 % of total Indianapolis enrollment
- Overall new enrollment even with Fall 2016
 - New undergraduate transfers increased 56% (+33)
 - \circ New doctoral students increased 41% (+16)
 - New masters students down 18% (-48)



One-Year Retention





Questions?

Dr. Boyd A. Bradshaw

Associate Vice Chancellor and Chief Enrollment Officer

bobradsh@iupui.edu



